


U.S. & CenterState NY Economic Outlook

Gary D. Keith – Regional Economist January 11, 2017



Political Dysfunction Drove Election Outcome



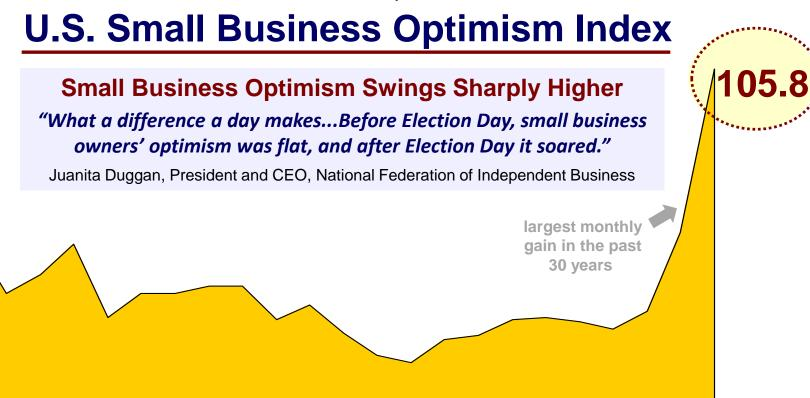
"The political system is no longer delivering good results for the average American.

Numerous indicators point to failure to compromise and deliver practical solutions to the nation's problems.

Political polarization has...made it harder to build consensus on sensible economic policies that address key U.S. weaknesses.

Overall, we believe that dysfunction in America's political system is now the single most important challenge to U.S. economic progress."

National Federation of Independent Business



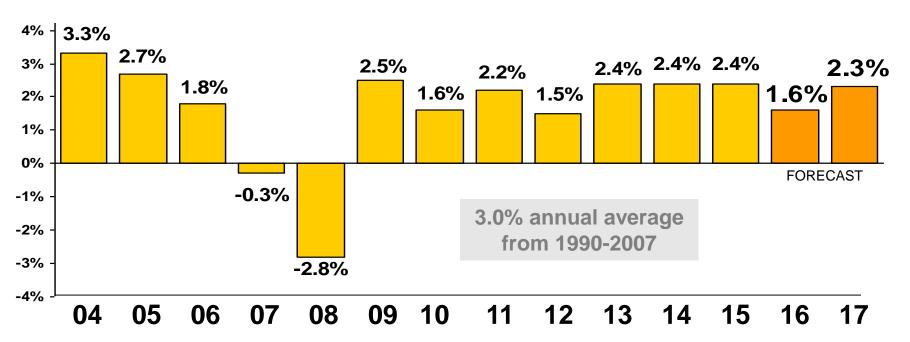
М

Index: 1986 = 100

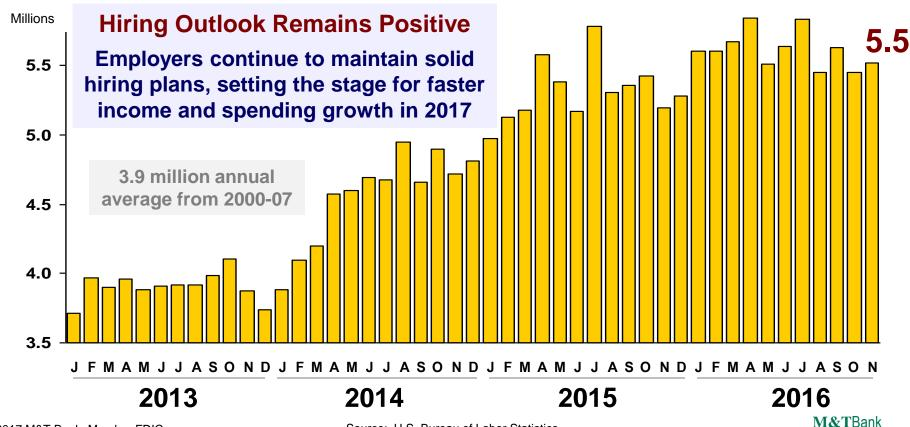
U.S. Real Gross Domestic Product Growth

2017 Growth Should Modestly Improve...With Plenty of Wildcards!

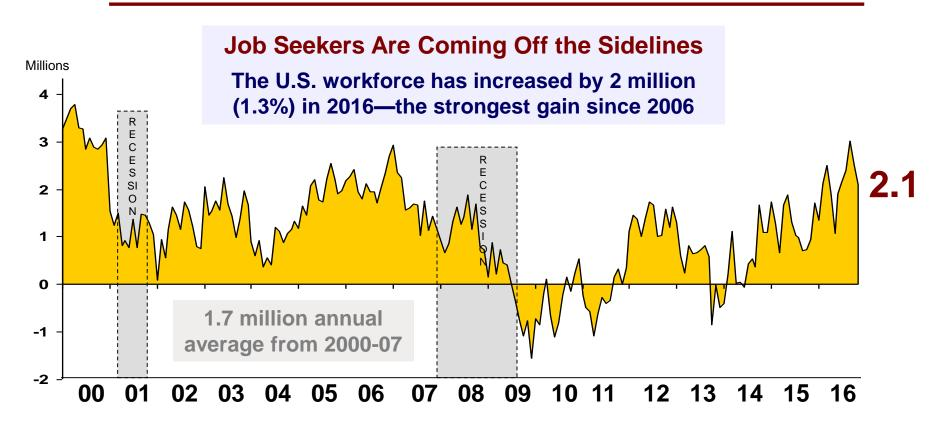
The economy is expected to grow at a solid if unspectacular pace in 2017, with a potential lift from expanded fiscal policy in the second half of the year



Number of U.S. Nonfarm Job Openings



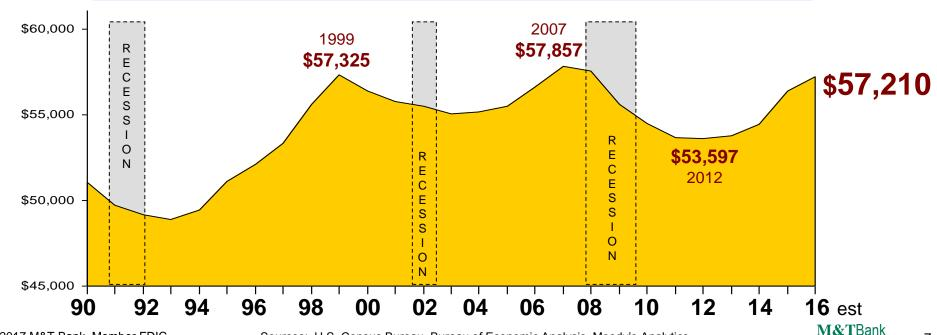
Number of Persons in the U.S. Labor Force



U.S. Real Median Household Income

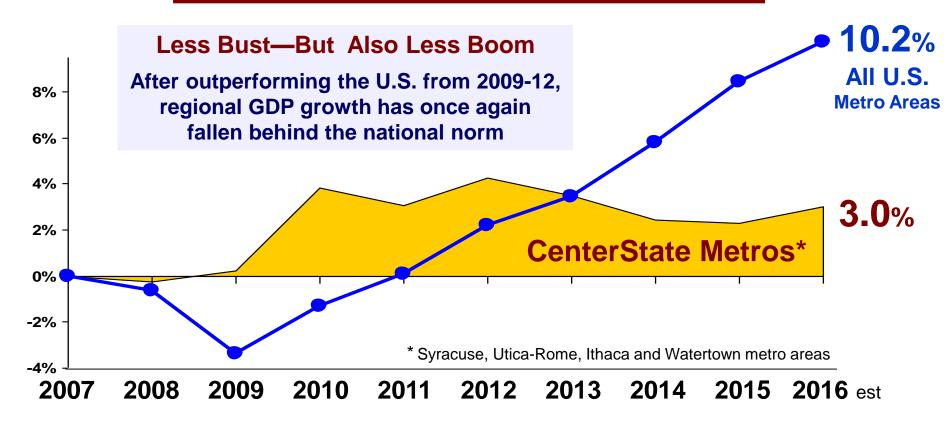
Job Creation is Spurring Income Growth

While still 1.1% below the pre-recession peak, household incomes are moving solidly higher—with the 2016 median up 6.7% since 2012



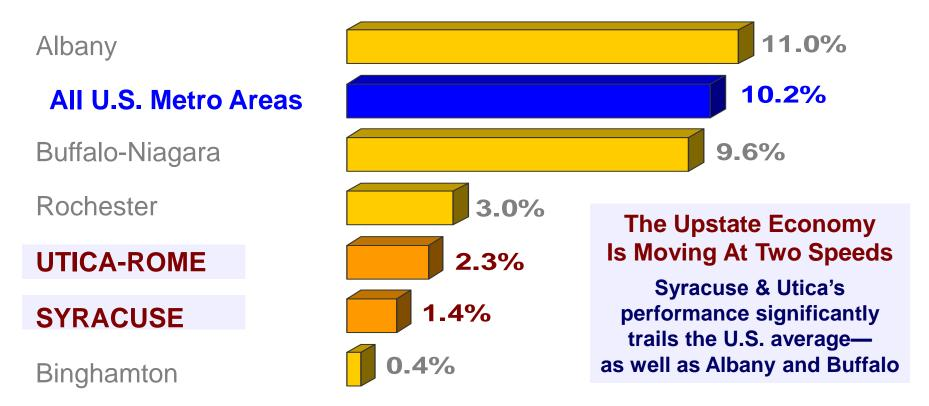
How's the CenterState NY region performing?

CenterState NY Real GDP Growth

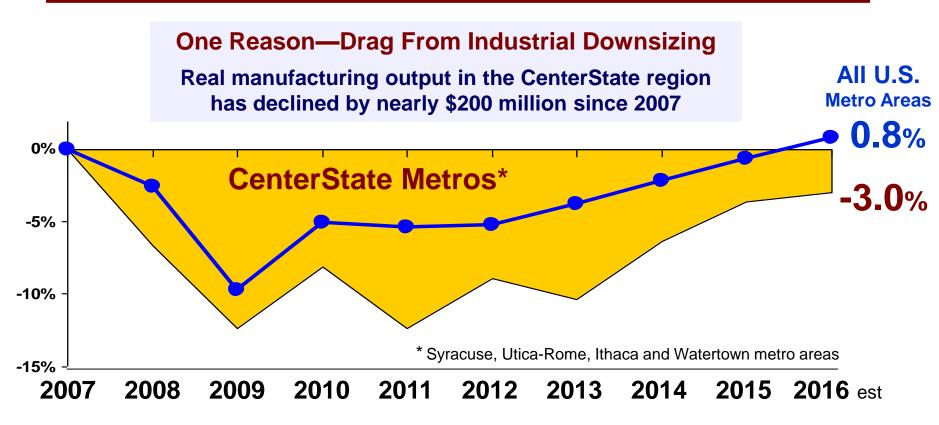


Inflation-Adjusted Percentage Change Since 2007

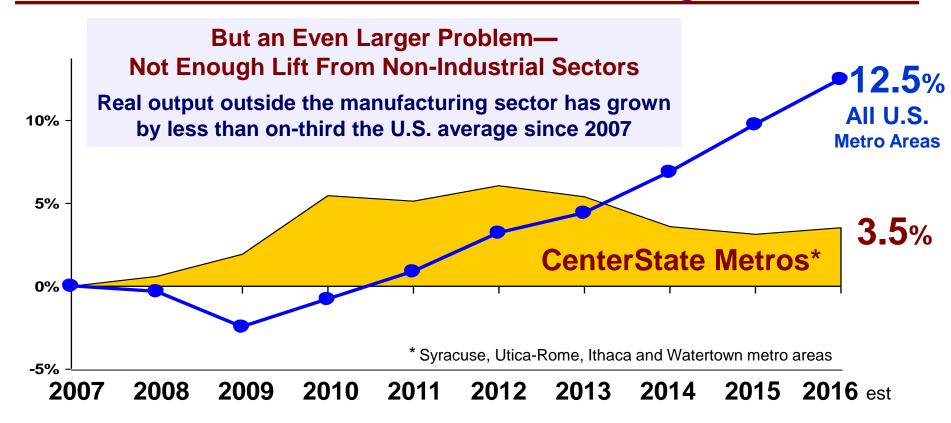
Real Gross Domestic Product Growth



CenterState NY Real Manufacturing GDP Growth

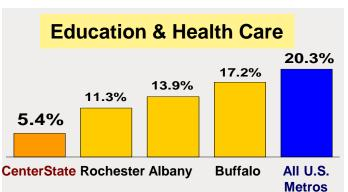


CenterState NY Real Non-Manufacturing GDP Growth



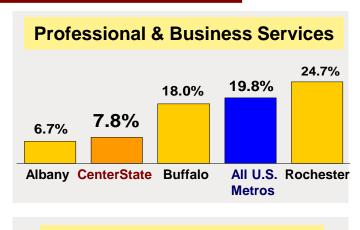
Real GDP From "Economy 2.0" Industries

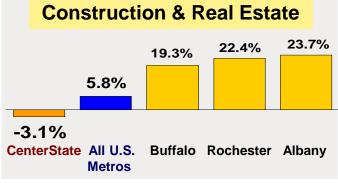




Trade &
Tourism Growth
Is Encouraging
—But More Work
To Do Elsewhere

High value-added services and real estate sectors lag Upstate peers—how can the CenterState region energize activity in these industries?

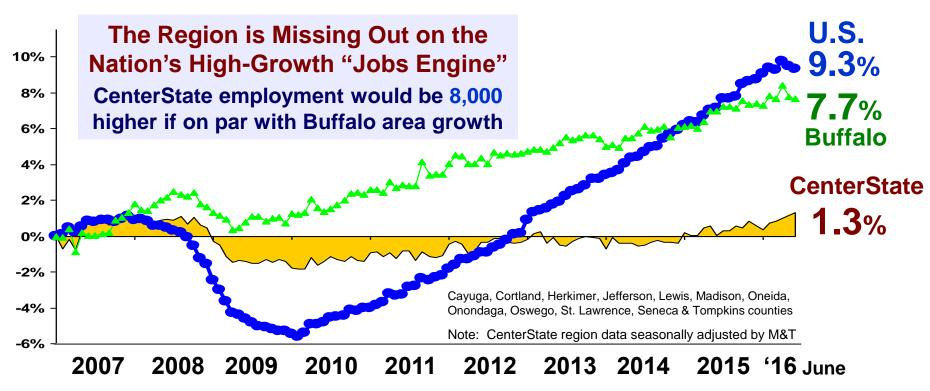




Economy 2.0 = Private Education, Health Care, Information, Business Services, Finance, Insurance, Real Estate, Construction, Retail, Leisure & Hospitality

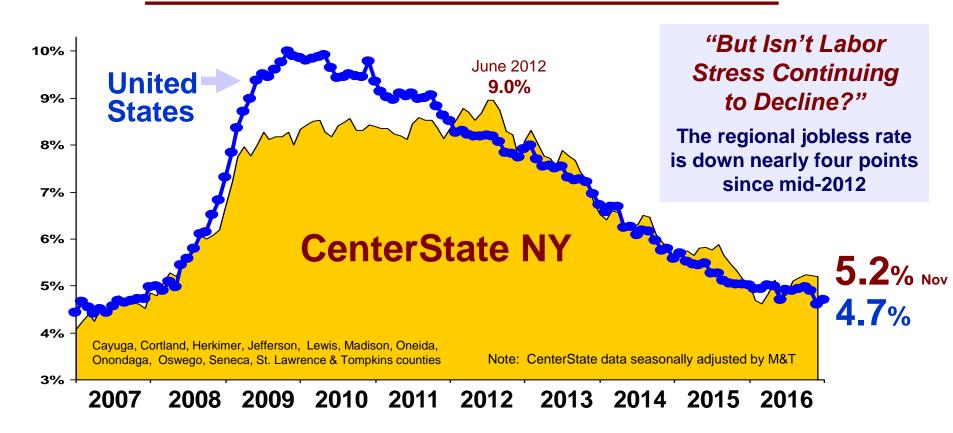
Relative Change Since January 2007

CenterState NY "Economy 2.0" Employment



Economy 2.0 = Private Education, Health Care, Information, Business Services, Finance, Insurance, Real Estate, Construction, Retail, Leisure & Hospitality

CenterState NY Unemployment Rate

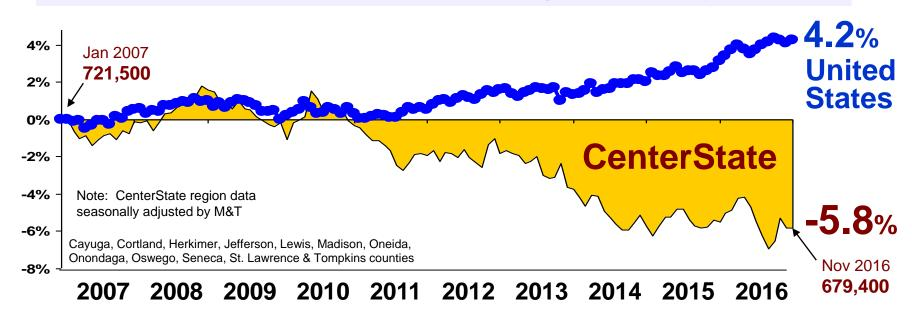


Relative Change Since January 2007

CenterState NY Labor Force

Older Workers Are Retiring Causing the Labor Pool to Shrink

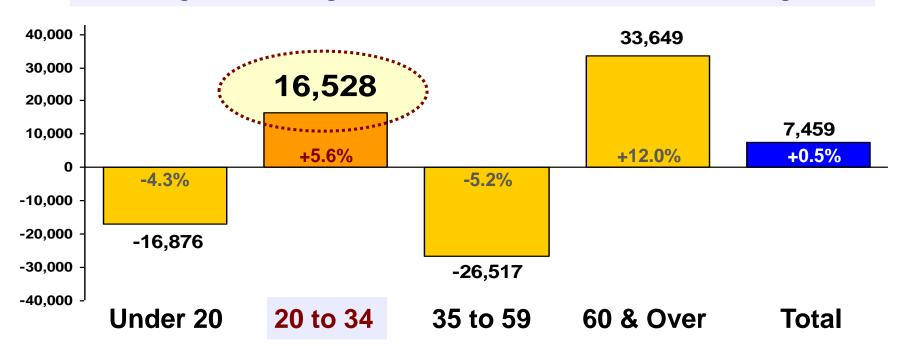
The CenterState workforce has contracted by 15,900 over the past 36 months (and by nearly 42,000 since January 2007), distorting the decline in jobless rate




CenterState Population Change by Age 2010-15

Better News—The Region's Young Adult Population is Growing

The 5.6% increase since 2010 nearly matches the 6.7% U.S. average gain. Retaining and attracting Millennials is essential to future economic growth



"Plan the Work...Work the Plan"




"The best way to predict the future is to create it."

Peter Drucker

"Coming together is a beginning... keeping together is progress... working together

Henry Ford

is success."



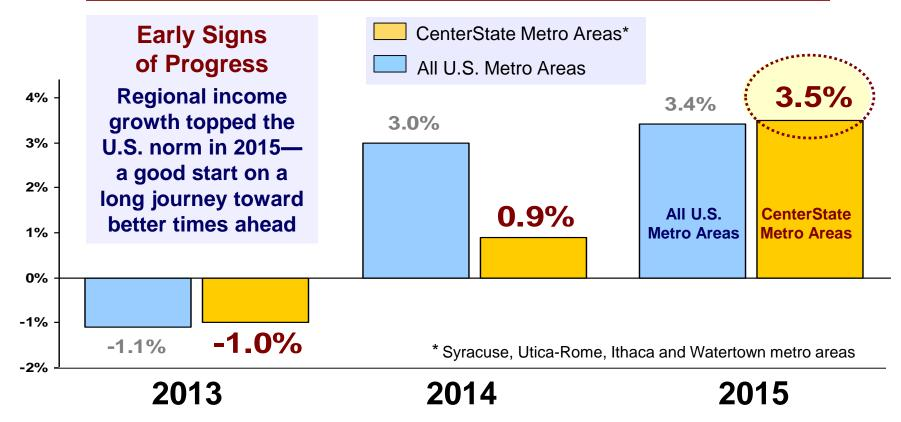
-2016 PROGRESS REPORT-



M&TBank

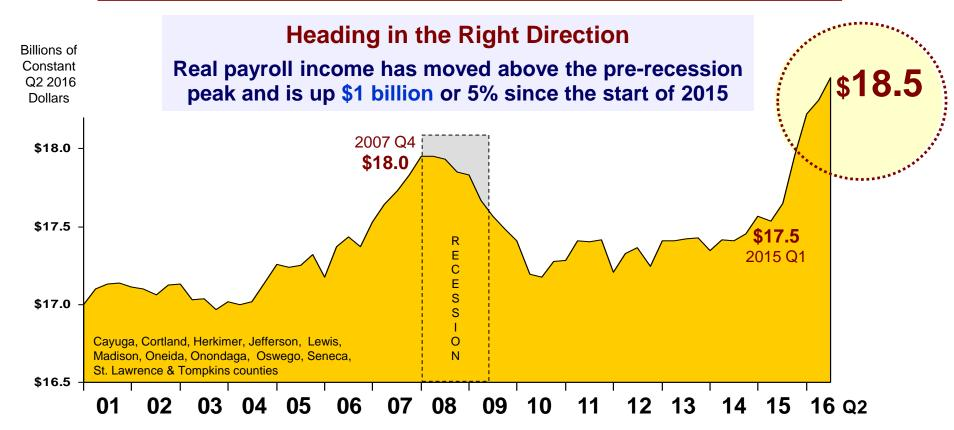
Inflation-Adjusted Annual Percentage Change

Real Per Capita Personal Income Growth



M&TBank

CenterState Private Sector Payroll Income





U.S. & CenterState NY Economic Outlook

Gary D. Keith – Regional Economist January 11, 2017

